INSTALLATION GUIDE FOR ROSTA TENSIONERS

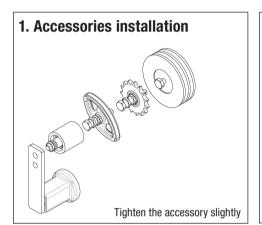


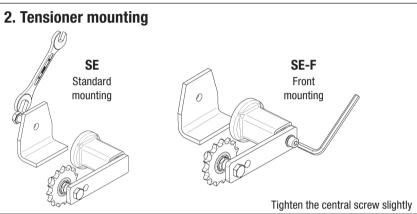
WARNING

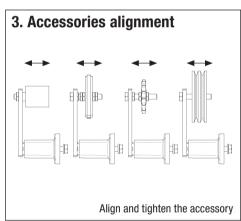
- Read and follow all instructions carefully
- Disconnect and lock-out power before installation and maintenance
- Avoid contact with rotating parts
- Do not operate equipment without guards in place.
 Exposed equipment can result in severe injury or death

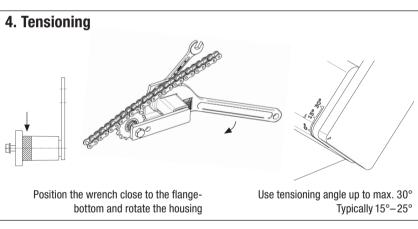
A CAUTION

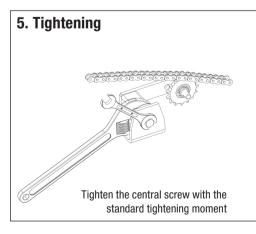
- Periodic inspections should be performed
- Missing proper maintenance can result in premature product failure and personal injury
- All work should be performed by qualified personnel and compliant with local and national safety regulations











Max. permissible bolt tightening moment			
Туре	Screw	Grade	Torque
SE 11	M 6	8.8	10 Nm/7.4 lb ft
SE 15	M 8	8.8	25 Nm/18.4 lb ft
SE-F 15	M 6	12.9	17 Nm/12.5 lb ft
SE 18	M 10	8.8	49 Nm/36.1 lb ft
SE-F 18	M 8	12.9	41 Nm/30.2 lb ft
SE 27	M 12	8.8	86 Nm/63.4 lb ft
SE-F/SE-FE 27	M 10	12.9	83 Nm/61.2 lb ft
SE 38	M 16	8.8	210 Nm/154.9 lb ft
SE-F/SE-FE 38	M 12	12.9	145 Nm/106.9 lb ft
SE 45	M 20	8.8	410 Nm/302.4 lb ft
SE-F 45	M 16	12.9	355 Nm/261.8 lb ft
SE 50	M 24	8.8	750 Nm/553.2 lb ft
SE-F 50	M 20	12.9	690 Nm/508.9 lb ft

